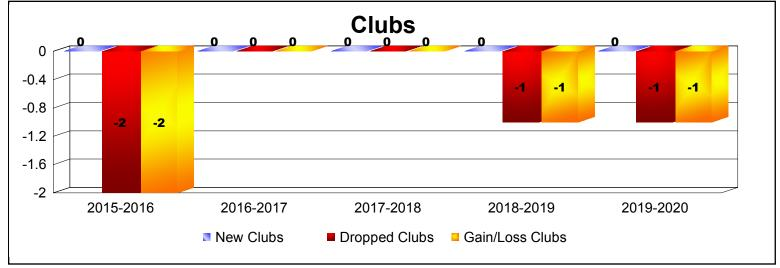
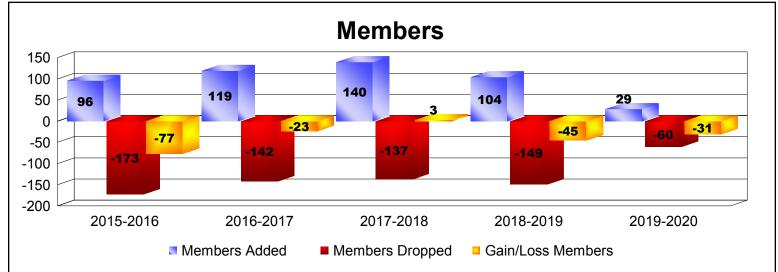
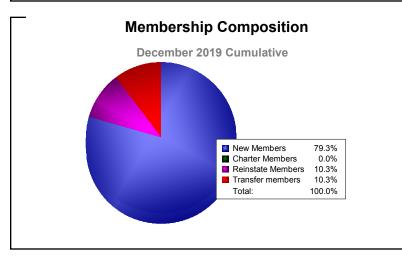
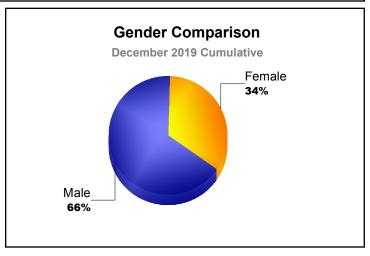
District 11 E1 As of December 2019 Cumulative

Year	New Clubs	Dropped Clubs	Gain/ Loss Clubs	New Members	Charter Members	Reinstate Members	Transfer Members	Total Member Added	Total Members Dropped	Gain/ Loss Members
2015-2016	0	-2	-2	86	3	6	1	96	-173	-77
2016-2017	0	0	0	109	0	6	4	119	-142	-23
2017-2018	0	0	0	125	0	9	6	140	-137	3
2018-2019	0	-1	-1	81	5	3	15	104	-149	-45
2019-2020	0	-1	-1	23	0	3	3	29	-60	-31
Average	0	-1	-1	85	2	5	6	98	-132	-35









MBR0065 Page 1 of 1 1/6/2020 4:31:27AM